

# 8" imago™ spec sheet 90cRI

# driver housing / power head

4" dia. extruded aluminum with silver anodized or black anodized finish, acts as heat sink as well. also available in painted finishes listed below.

## diffuser

parabolic Satinice optimum light diffusion acrylic.

340° omnidirectional silicone optic.

# bottom lens (optional)

P95 frosted acrylic bottom lens solvent welded to bottom of parabolic diffuser.

COB array in 2700K, 3000K, 3500K, or 4000K. (call factory for 5000K) 90+ cri standard. under normal operating conditions, the LEDs employed are rated for >50,000hrs L70 (6.8K) per IES TM-21 from LM-80 test data.

integral, programmable, UL class P, class 2, universal input (120-277v), constant current, 0-10v dimming, 1% minimum dimming level, PF >.9, THD <20%, protections include open and short circuit, overload and over temperature.

5" dia. spun steel canopy in satin white with single or optional dual stainless steel cables and field adjustable grippers that allow for exact AFF mounting heights.

# premium mountings

# colored cloth cord (optional)

extruded aluminum canopy painted to match fixture. ultrathin vertical stainless steel cable and field adjustable gripper that allow for exact AFF mounting heights. cloth-covered power cord color options listed below. cord requires special stripping tool (link).

extruded aluminum canopy painted to match fixture. Class 2 LED powered suspension system that suspends and powers the fixture with thin stainless steel copper-core conductive cables, providing a clean look without the need for a separate power cord. powered suspension requires cable cutter (link) specifically designed to cut stainless steel aircraft cable from 1/32" to 1/8".

recommend use of inverter (by other). optional WREM: wired for remote EM battery (by other). if using WHPC, SBPC, or BKPC cords, 2nd power cord required.



# catalog number


P3508					
size	CCT	lumens	anodized	power cord	options
P3508	<b>27</b> 2700K	<b>FX</b> 1535 lm	finishes AN silver anodized	WHPC white power cord and canopy	<b>3FT</b> 36" cable
8"dia X 16"ht	<b>30</b> 3000K	<b>LO</b> 2165 lm	ANB anodized black	BKPC black power cord	<b>6FT</b> 72" cable
See p.2 for info on P3512	<b>35</b> 3500K	<b>HI</b> 2980 lm	painted finish	and canopy	12FT 144" cable* *not available with
			BS brass	SBPC silver braid power cord and white canopy	premium power cords
	<b>40</b> 4000K	<b>HX</b> 3790 lm	<b>BU</b> blue		BL frosted acrylic bottom lens
		CL* xxxx Im	BZ bronze	<b>premium</b> (driver canopy required)	VHS 2-point vertical
		consult factory	<b>CP</b> champagne	(not available w/ 12ft option)	hanging system
			<b>GM</b> gun metal	BUPC blue cloth cord	WREM wired for remote
			MB military blue	ORPC orange cloth cord	EM battery pack (by other) (see note above)
			MW matte white OR orange	PLPC purple cloth cord	ELD EldoLED**
			RD red	RDPC red cloth cord	<b>LUT</b> Lutron**
			SS satin silver	WGPC white & gray dot cloth cord	**consult factory
			TG textured gray YO yellow	POC power over cable	
			premium finish		VHS

RAL specify RAL#









# 12" imago™ spec sheet 90cri

# driver housing / power head

4" dia. extruded aluminum with silver anodized or black anodized finish, acts as heat sink as well. also available in painted finishes listed below.

parabolic Satinice optimum light diffusion acrylic.

340° omnidirectional silicone optic.

# bottom lens (optional)

P95 frosted acrylic bottom lens solvent welded to bottom of parabolic diffuser.

COB array in 2700K, 3000K, 3500K, or 4000K. (call factory for 5000K) 90+ cri standard. under normal operating conditions, the LEDs employed are rated for >50,000hrs L70 (6.8K) per IES TM-21 from LM-80 test data.

integral, programmable, UL class P, class 2, universal input (120-277v), constant current, 0-10v dimming, 1% minimum dimming level, PF >.9, THD <20%, protections include open and short circuit, overload and over temperature.

5" dia. spun steel canopy in satin white with single or dual stainless steel cables and field adjustable grippers that allow for exact AFF mounting heights.

# premium mountings

# colored cloth cord (optional)

extruded aluminum canopy painted to match fixture. ultrathin vertical stainless steel cable and field adjustable gripper that allow for exact AFF mounting heights. cloth-covered power cord color options listed below. cord requires special stripping tool (link).

extruded aluminum canopy painted to match fixture. Class 2 LED powered suspension system that suspends and powers the fixture with thin stainless steel copper-core conductive cables, providing a clean look without the need for a separate power cord. powered suspension requires cable cutter (link) specifically designed to cut stainless steel aircraft cable from 1/32" to 1/8".

recommend use of inverter (by other). optional WREM: wired for remote EM battery (by other). if using WHPC, SBPC, or BKPC cords, 2nd power cord required.



# catalog number

P3512						
size	CCT	lumens	anodized	power cord	0	ptions
P3512	<b>27</b> 2700K	<b>FX</b> 1535 lm	finishes AN silver anodized	WHPC white power cord and canopy	3FT	36" cable
12"dia X 19.5"ht	<b>30</b> 3000K	<b>LO</b> 2165 lm	ANB anodized black	BKPC black power cord	6FT	72" cable
	<b>35</b> 3500K	<b>HI</b> 2980 lm	painted finish	and canopy  SBPC silver braid power cord	12FT	144" cable* *not available with premium power cords
	<b>40</b> 4000K	<b>HX</b> 3790 lm	BS brass BU blue	and white canopy	BL	frosted acrylic bottom lens
		CL* xxxx Im  *custom lumens consult factory	BZ bronze CP champagne	premium (driver canopy required) (not available w/ 12ft option)	VHS	2-point vertical hanging system
		conduct taskery	GM gun metal	BUPC blue cloth cord	WREM	wired for remote EM battery pack
			MB military blue MW matte white	ORPC orange cloth cord		(by other) (see note above)
			OR orange	PLPC purple cloth cord	ELD	EldoLED**
			RD red	RDPC red cloth cord	LUT	Lutron**
			SS satin silver	WGPC white & gray dot cloth cord		**consult factory

TG textured gray

premium finish RAL specify RAL#

YO yellow

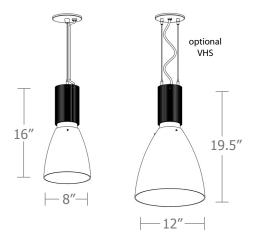
**POC** 

power over cable





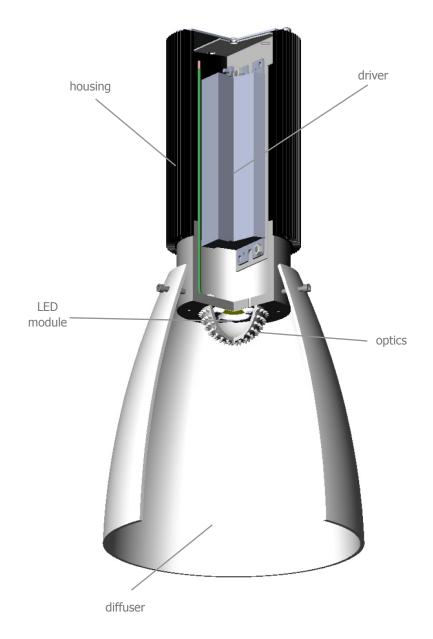













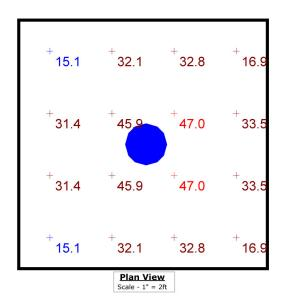


# **Typical Lighting Layout**

	Schedule						
1	Symbol	QTY	Manufacturer	Catalog Number	Description	Lamp	Wattage
	$\bigcirc$	1	Impact Architectural Lighting	P3512 40 HX	12" dia. pendant imago luminaire w/ open bottom	4000k 90cri LED	38

- 8' x 8' x 12'H space
- 80/50/20 reflectances
- bottom of fixture at 10' aff
- FC readings at 2.5' aff
- layout conducted using P3512 unit with HX lumen 90 CRI package providing 3790 delivered lumens







# Calculation Table

The application of a Light Loss Factor is required to:

- match the lumen output for the power module specified
- incorporate the increased lumen output due to LED/Driver upgrades



17550 P3508-40LO-BL



17555 P3512-40HI

Cat No	Delivered Lumens*	Watts 120V / 277V	IES File #		LLF to be applied	
P3508 FX	1535	14	17549	open	.74	
			17550	lensed**	.68	
P3508 LO	2165	20	17549	onon	1.05	
P3308 LO	2103	20	17550	open lensed**	.96	
P3508 HI	2980	29	19342	open	.89	
			19343	lensed**	.80	
P3508 HX	3790	38	19342	open	1.14	
			19343	lensed**	1.02	
P3512 FX	1535	14	19352	open	.81	
	<u> </u>		19341	lensed**	.41	
P3512 LO	2165	20	19352	open	1.15	
			19341	lensed**	.58	
P3512 HI	2980	29	17555	onon	.93	
P3312 H1	2900	29	19341	open lensed**	.79	
P3512 HX	3790	38	17555	open	1.19	
	<u> </u>		19341	lensed**	1.01	

<sup>\*</sup>delivered lumens based on 4000K, 90+ cri



<sup>\*\*</sup>includes optional bottom lens

# Powder Coat Paint Finishes MW matte white SS satin silver TG textured gray CP champagne BZ bronze GM gun metal OR orange 2011 BU blue 5017 BS brass

YO yellow 1018

For accurate color verification, actual finish samples are available upon request.

# **Premium Finishes\***



RD red 3020

RAL#



MB military blue

<sup>\*</sup>Available on select series. Consult product submittal for availability.